
GE Z-Wave In-wall Smart Motion Switch







Specifications

Power: 120VAC, 60Hz Signal Frequency: 908.4/916
Maximum Load: 960W Incandescent / 1800W (15A) Resistive
Range: Up to 150 feet from controller or closest Z-Wave device
Motion Detection: Up to 180° range, up to 45 feet away

Operating Temperature: 32-104° F (0-40° C) **Warranty:** 2-year limited product warranty

Requires neutral wire. Switch must be mounted indoors

Design Features

- · Wirelessly trigger scenes and send alerts when motion is detected
- · Remotely monitor with any mobile device*
- · Schedule timed events and get notified when activity is detected*
- · Can be used in 3, 4 and 5-way applications with compatible add-on switch sku# 12723
- Works with all dimmable LED, CFL, halogen and all incandescent bulbs
- · Multiple operation modes:

Occupancy: Auto ON/Auto OFF Vacancy: Manual ON/Auto OFF Manual: Manual ON/OFF

- · Built-in timer after motion ceases (5 sec to 30 min)
- · Three adjustable motion sensitivity levels – low, medium, high
- Includes white and light almond paddles, Black, Brown and Ivory colors available.
- Power failure memory: should power be interrupted, the control will return to its previously set level prior to the interruption when power is restored.

- · Screw Terminal installation; requires wiring connections for Line (Hot), Load, Neutral, and Ground. Traveler wire required for multi pole installation
- Allows for local or Z-Wave hub control

Z-Wave Plus Features

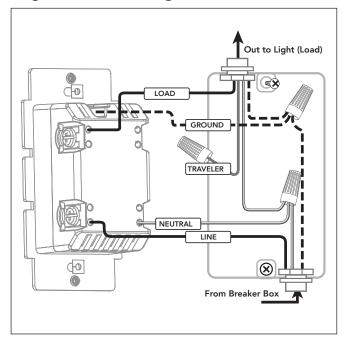
- Works with Z-Wave Classic and Z-Wave Plus Products
- · 50% more wireless range
- · 250% faster processor
- · 400% more memory
- · 50% more energy efficient
- · Supports wireless upgrades to future-proof your home

White/light almond buttons included

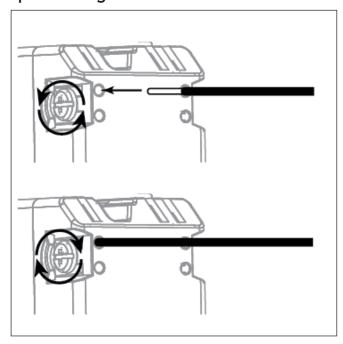


^{*} Requires Z-Wave hub or controller, functions may vary depending on brand.

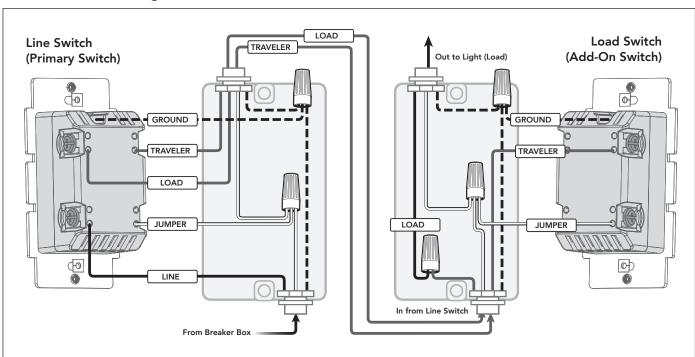
Single Location Wiring



Space-Saving Screw Terminals



Multi-Location Wiring



Installation Recommendations:

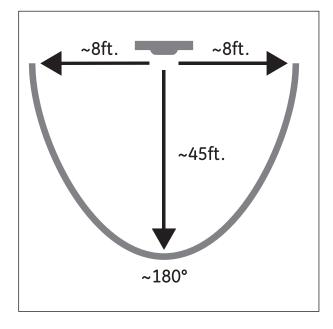
- · Devices require a 1-gang U.S. wall box. 3½ in deep recommended, 2¼ in deep minimum.
- · Indoor use only
- $\cdot \ {\it Visit http://www.ezzwave.com/hubs/} \ for \ hub \ compatibility$
- · Wallplates sold separately
- · Trilingual Instruction manual (English, French, Spanish)

26931 PRODUCT SPECIFICATIONS

JASCO

Detection Zone

The Smart Motion Switch covers upto a 180° range, up to 45 feet away. It's effective in small or large rooms.



Device Configuration

Adding your device to a Z-Wave network

Once the hub is ready to add your smart switch, press and release the top or bottom button on the smart switch to include it in the network.

To remove and reset the device

Once the controller is ready to remove your device, press and release the top or bottom button on the smart switch to remove it from the network.

To return to factory defaults

Press and release the top button ten times within 5 seconds. The LED will flash 3 times quickly confirming change.

Certifications & Compliances











Compliances, specifications and availability are subject to change without notice

Distributed by Jasco Products Company LLC 10 E. Memorial Rd., Oklahoma City, OK

©Jasco 2018

Related Products - GE Z-Wave Smart Controls



12723 Add-On Switch



26931 In-Wall Smart Motion Switch



14294 In-Wall Smart Dimmer



14291 In-Wall Smart Switch



14288 In-Wall Smart Outlet

Additional Button Colors



36877 Black Button



36878 Brown Button



36880 Ivory Button